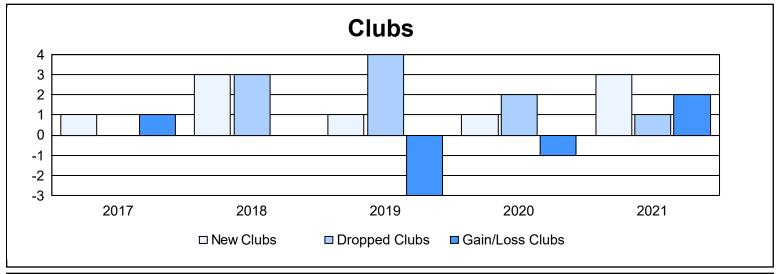
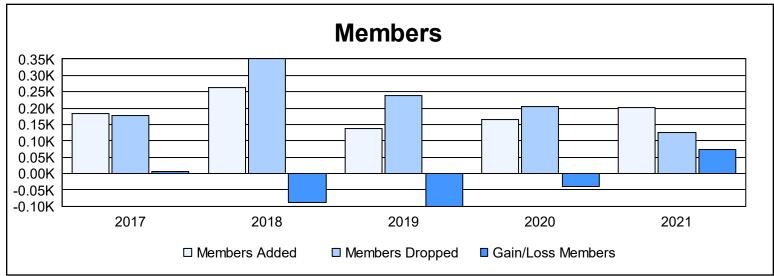
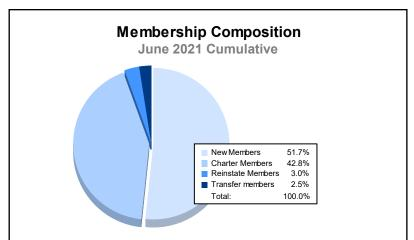
District 4 C3

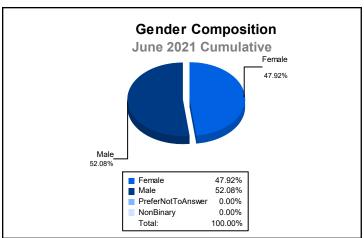
As of June 2021 Cumulative

Year	New Clubs	Dropped Clubs	Gain/ Loss Clubs	New Members	Charter Members	Reinstate Members	Transfer Members	Total Member Added	Total Members Dropped	Gain/ Loss Members
2016-2017	1	0	1	125	47	3	9	184	177	7
2017-2018	3	3	0	147	78	18	20	263	350	-87
2018-2019	1	4	-3	86	21	19	13	139	239	-100
2019-2020	1	2	-1	87	41	13	24	165	205	-40
2020-2021	3	1	2	104	86	6	5	201	126	75
Average	2	2	0	110	55	12	14	190	219	-29









MBR0065 Page 2 of 2 5/10/2022 2:53:49AM